Your perma partner:

Special Solutions







The Expert in Lubrication Solutions





General Catalogue

 \rightarrow For more information go to the general Catalogue.

Legend

Applications:



Conveyors



Electric motors



Pumps



Blowers / Fans



Power supply with 15-30 V via system or PLC

Machine elements:



bearings



Sliding bearings / Sliding guides



Linear guides



Open gears / Gear racks



Spindles





Ex-proof certification:

Testing and certification of equipment intended for use in potentially explosive atmospheres. It certifies that the device was tested and is in compliance with ex-proof requirements and safety standards.



 $\mathbf{E}\mathbf{x}$

→ Europe



IECEx

→ Global



ANZEx

→ Australia and New Zealand



FM APPROVED → Canada and USA

FM APPROVED → USA



UL (Underwriters Laboratories) → Canada and USA

TIIS TIIS

→ Japan



Special Solutions 4-11

- Lubrication Systems with external power supply: perma STAR CONTROL, perma PRO C MP-2, perma PRO C-MP 6, perma PRO LINE
- · Applications with oil: perma ECOSY
- · Linar guides: perma PRO LINE



Lubrication Systems 12-17

- · Single-point Lubrication Systems: perma STAR CONTROL
- Multi-point Lubrication Systems: perma PRO C MP-6, perma ECOSY, perma PRO LINE, perma PRO C LINE



Lubricants 18-19



· perma Lubrication systems with part numbers and pictures



Part Numbers - Accessories 26-37

- Brackets, mounting plate, mounting angles, extensions, angles, tube connectors, tubes, reducers, reducer couplings, oil retaining valves, oil brushes, special connecting parts, mounting brackets, cartridges, bottles with part numbers and pictures
- · Special accessories: CWL PLUS and SET Rail oiler



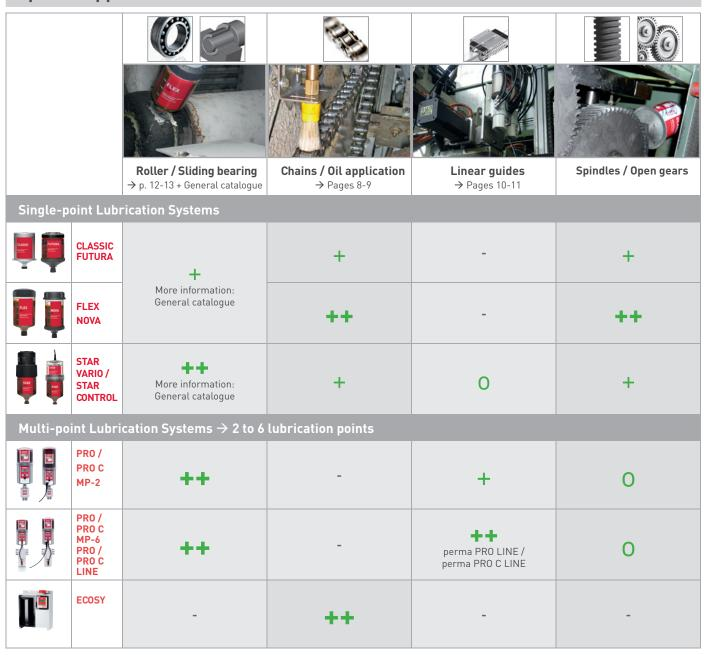
- · perma Lubrication Systems OVERVIEW
- www.perma-tec.com: Product- / Application flyer, perma SELECT Program, Videos / Photos, Installation Instructions
- · perma SERVICE: Project Planning, Installation, Maintenance, perma MLP, perma ACADEMY

Special Solutions

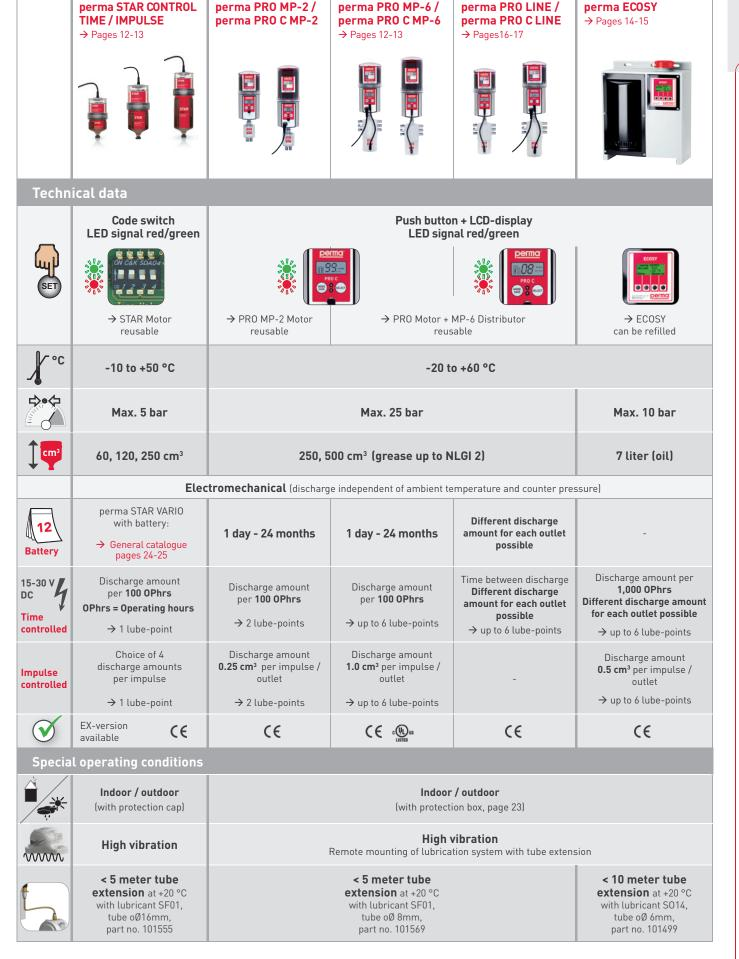
Special applications often require the know-how of a specialist. Some lubrication points are very challenging and cannot be lubricated with standard lubricators. They require very specific lubricant amounts and lubrication intervals, longer feeding lines, PLC connection, discharge on demand after long equipment downtimes, or special applicators for lubricant distribution.

Special solutions not only demand close cooperation between perma engineers and end user, but also experience, creativity, perfection and economic efficiency.

Special Applications



Single- and multi-point Lubrication Systems






Industrial equipment using a PLC (**P**rogrammable **L**ogic **C**ontroller) is known for great adaptability and automatic programming documentation.

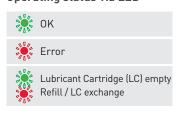
PLC programs and integrated components, like perma lubrication systems, can easily be controlled, monitored and modified from remote places.

- → Automotive industry
- → Chemical industry
- → Power generation
- → Power plants
- → Food industry
- → Paper industry
- → Pharma industry

15-30 V Machine controlled or PLC connection



Operating status via LED



Time control: The lubrication system will discharge the predefined amount per operating hour (OPhr). The required discharge amount must be selected on the lubrication system.

STAR CUNTRUL	PRU CMP-2	PRU C MP-6	PRUCLINE	ECUSY
Discharge amount per 100 OPhrs	Discharge amount per 100 OPhrs	Discharge amount per 100 OPhrs	Time between discharges	Discharge amount per 1,000 OPhrs
→ 1 lube-point	→ 2 lube-points	→ up to 6 lube-points	Different discharge amount for each outlet possible	Different discharge amount for each outlet possible
			→ up to 6 lube-points	→ up to 6 lube-points

Additional options for impulse control:

- → Time of the discharge impulses
- → How many discharge impulses
- → Notification of 10% lubricant remaining

Impulse control: The lubrication system will carry out one discharge every time external power is applied. The actual time for the discharge is programmed into the PLC. The discharge amount is either pre-set (PRO C + ECOSY) or can be selected (STAR CONTROL).

STAR CONTROL	PRO C MP-2	PRO C MP-6	ECOSY
Choice of 4 discharge amounts per impulse	Discharge amount 0.25 cm³ per impulse / outlet	Discharge amount 1.0 cm³ per impulse / outlet	Discharge amou 0.5 cm³ per impulation
→ 1 lube-point	→ 2 lube-points	→ up to 6 lube-points	→ up to 6 lube-points

15-30 V DC

Advantages of automatic lubrication



Errors and operating status of the lubrication system are **transmitted directly to the PLC.**



Maintenance runs are minimized when lubrication systems are connected to the PLC.



perma lubrication systems **increase workplace safety** as they can be installed away from dangerous equipment and areas (remote mounting).



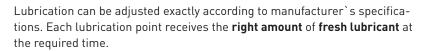
The perma lubrication system only works when the machine is in operation. This **reduces lubricant consumption** and **conserves resources**.

Benefits



Automatic lubrication systems from perma-tec can easily be integrated into machines with external power supply. This connection enables control over the lubrication system. **Signals** about operating status or error messages are **transmitted to the PLC** and can be processed accordingly (e.g. alarm).

→ Operating status displayed via LED lights on lubrication system and via PLC control



→ Saves resources and optimizes operating efficiency



Feedback of operating status to the control unit **drastically minimizes maintenance runs** and reduces the exposure of workers to dangerous equipment and areas.

→ Increases workplace safety

Solutions



Single-point Lubrication Systems: perma STAR CONTROL TIME / STAR CONTROL IMPULSE

- ✓ Different LC sizes available (60, 120, 250 cm³) / Greases up to NLGI 2 and oil
- ✓ Simple mounting: Either directly at the lubrication point or remote with grease lines
- ✓ We offer the right lubricant for every lubrication point

Multi-point Lubrication Systems: perma PRO C MP-2 / PRO C MP-6 / PRO LINE / ECOSY / NET

- ✓ One system can lubricate up to 6 lubrication points
- ✓ Extended maintenance intervals help reduce maintenance costs
- ✓ High-end solution from perma controls up to 600 lube-points (ask about perma NET!)



The primary aim of all operators is equipment safety and availability. Oil lubrication presents numerous problems, some of which can be solved with "intelligent" perma lubrication systems.

They provide timely and adequate lubrication which increases performance and extends equipment service life.

- → Elevators
- → Moving walkways
- → Escalators
- → Coveyors
- → Lifting stations
- → High rack guides

Challenges



In oil lubrication it is extremely important to apply just the right amount of lubricant. Not enough lubricant can be just as bad as too much lubricant.

The following aspects must be considered:

Potential dangers of over-lubrication

- Slipping hazard at the lubrication point
- Contamination of the environment

Severe wear from lubricant starvation

- → Premature aging of chain pins and rollers
- → Unpleasant noise development squeaking
- → Uneven chain movement jerking
- → System failures



- → Additional night work increases maintenance costs
- → Emergency shutdowns required



Single-point Lubrication Systems: perma CLASSIC / FUTURA / FLEX / NOVA / STAR VARIO





perma NOVA with LC 130 → For part no. go to "General catalogue"

Part no. 104820

Insert for bracket G1/4o x G1/4i Bracket Oil brush Ø20 mm G1/4i

Part no. 104864 Part no. 101396

NOTE: perma CLASSIC and perma STAR have no integrated oil retaining valve. When using these systems, you must order a separate oil retaining valve (see page 30).



Advantages of automatic lubrication



Protection against corrosion and contamination increases chain service life



Reduces oil consumption (up to 75%) and minimizes maintenance costs



perma lubrication systems can be remote mounted, away from moving machine parts. They are easy to access even during operation and tremendously increase workplace safety




Prevents contamination caused by too much lubricant and reduces the environmental impact

Solution

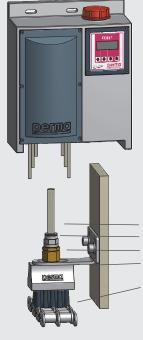
Multi-point lubrication system perma ECOSY for up to 6 lubrication points

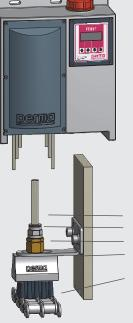
- Up to 6 lubrication points can be lubricated. Each one with a different oil amount.
- Large oil tank results in extended maintenance intervals and reduces maintenance costs
- For hard-to-reach lubrication points: Remote mounting with tube extensions up to 10 meters for each lube-point





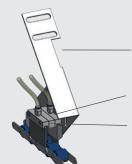








perma ECOSY



Part no. 101447 Oil retaining valve G1/4o x G1/4i up to +60 °C Part no. 104862 Part no. 104864

Oil brush 60 x 30 mm G1/4i thread on top Part no. 101398

Tube black up to +100 °C oØ 6 mm x iØ 4 mm Part no. 101499

Special mounting bracket for special brush Part no. 101533 right Part no. 101534

Special brush for large chains up to +80 °C (with tapped bore M6) incl. tube connector

Part no. 101524 + 101525

Part no. 101700


Spacer for special brush, width: 13 mm Part no. 101535



Linear guides are machine elements that enable the movement of machines or components in linear direction. They are designed as roller guides or sliding guides. Linear guide drives are mainly screw drives, lifting gears, or a combination of both.

- → Automotive industry
- → Conveyor technology
- → Food industry
- → Packaging
- → Machine tools

Lubrication points



Lubrication points are located on the **runner block** or on the **drive** (spindle, rack, belt).

A **continuous supply** of linear guide components with fresh lubricant is a basic requirement for maximum service life.

Challenges





Linear guide lubrication points present a challenge for preventive maintenance due to the **special design** and **diverse use** of linear guides.

Lubrication points are often **hard to reach** and can only be accessed with additional equipment. The consequences are neglected or insufficient lubrication.

- → Prevent **system downtimes** through relubrication
- → Ensure workplace safety

Several lubrication points must be lubricated exactly according to **manufacturer specifications** while systems are running. Different lubrication points require different lubricant amounts. Improper lubrication can cause **system failures** and reduces productivity and efficiency.

- → Recirculating ball- and roller guides: The internal distribution to the 4 raceways on the runner block requires a very specific lubricant speed / amount.
- → The drive (spindle or rack) often requires more lubricant than the runner blocks.



Advantages of automatic lubrication



The lubricant amount can be **programmed differently for each one of the 6 outlets** according to **manufacturer specifications.**



Long exchange intervals significantly **reduce maintenance time** required for lubrication runs (compared to manual lubrication).



perma lubrication systems **minimize the risk of accidents**, as they can be **remote mounted** at a safe and easy to access place, away from moving machine parts.



The **precise lubricant discharge prevents over-lubrication** and contributes to environmental protection.

Reference



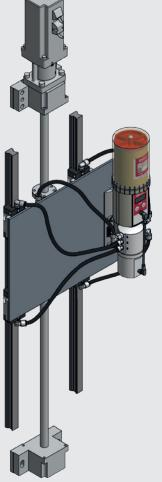
Use of lubricants approved by the manufacturer

Solutions - perma Multi-point Lubrication Systems

Special systems for linear guides: perma PRO LINE / PRO C LINE

- ✓ Different discharge amounts per outlet: Number of pump strokes per discharge
- ✓ Flexibility in the number of active outlets: 1 6
- ✓ Flexible setting of time between discharges: Pauses between discharges in days (24 h)







Outlet assignment linear guide:

Outlet 1: Spindle / gear rack (= larger discharge amount)

Outlet 2: Closed

Outlet 3: Runner block 1
Outlet 4: Runner block 2
Outlet 5: Runner block 3
Outlet 6: Runner block 4

perma PRO LINE Basic system with battery

perma PRO C LINE Basic system with external power supply

→ for further product information go to page 24

perma STAR CONTROL / perma PRO C MP-6

Precise Lubrication Systems with external power supply



15-30 V power supply via machine or PLC

Lubrication Systems for up to 6 lubrication points

perma STAR CONTROL and perma PRO C MP-6 are machine / PLC controlled lubrication systems with external power supply. perma STAR CONTROL TIME discharges a predefined amount per 100 operating hours as long as power is applied. perma STAR CONTROL IMPULSE carries out one discharge (amount preset by user) every time external power is applied.

perma PRO C MP-6 is a multi-point system which can be programmed to discharge in TIME or IMPULSE mode (up to 6 outlets). The MP-6 distributor dispenses directly without pressure loss.



perma STAR CONTROL TIME / IMPULSE

Product characteristics

Benefits



External power supply via machine / PLC

- → ON / OFF mode to meet equipment operating times
- → Can be connected to a fault reporting system
- → No battery required



Reusable electromechanical STAR CONTROL drive unit

STAR LC: 60 cm³ / 120 cm³ / 250 cm³

- → Reliable, precise lubricant discharge independent of temperature and counter pressure
- → One-time acquisition costs for STAR CONTROL drive unit
- → 3 different LC sizes for individual lubrication requirements

Drive - reusable

Electromechanical

Power supply

External 15-30 V DC | 200 mA

Discharge period


CONTROL TIME:

Time controlled

CONTROL IMPULSE: Impulse controlled

Lubricant volume

60 cm3, 120 cm3 or 250 cm3



Operating temperature

-10 °C to +50 °C

Pressure build-up

Max. 5 bar

< 5 meter tube extension

Lubricants

Grease up to NLGI 2 / oil

Applications

Roller and sliding bearings / sliding guides, open gears, gear racks, chains, shaft seals

perma PRO C MP-6

→ Ask for perma PRO C MP-2 with 2 outlets

Product characteristics

Benefits



Push button programming Display / LED lights PRO LC 250 cm³ or 500 cm³

- → Discharge period and active outlets are easy to program and to adjust
- → Shows operating status: Remaining volume / active outlets / blocked outlets / errors



MP-6 distributor Up to 6 outlets can be selected

- → Direct, precise lubricant discharge to remote lubrication points (up to a distance of 5 m)
- Automatic feedback from lubrication system to machine control

Drive - reusable

Electromechanical

Power supply

External 15-30 V DC | 120 mA

Discharge periods

1 day to 24 months or impulse controlled

Lubricant volume

250 cm3 or 500 cm3



Operating temperature

-20 °C to +60 °C

Pressure build-up

Max. 25 bar < 5 meter tube extension

Lubricants

Grease up to NLGI 2

Applications

Roller and sliding bearings / sliding guides, open gears, shaft seals in motors, generators, pumps, blowers, fans and conveyors

perma ECOSY

Ideal oil lubrication for demanding applications



Exact oil discharge for up to 6 lubrication points

perma ECOSY is a multi-point lubrication oil system which can lubricate up to 6 lubrication points, each lubrication point with a different amount. It can be programmed to discharge in time, sensor, or impulse mode to meet different lubrication point requirements. The compact 7 liter oil tank can be filled by the user and holds the control unit and the pump. Due to the high pressure build-up, the system can be remote mounted with tubes, up to 10 m away from dangerous and hard to access lubrication points.



Applications



perma ECOSY is ideal for the lubrication of guide ways, drive and transport chains. A special brush ensures that the oil is accurately applied to contact points, which reduces wear and protects your system against corrosion and contamination. The results are longer equipment service life, lower maintenance costs, increased customer satisfaction and an active contribution to environmental protection.







Product characteristics

Benefits



Multifunction display with different language options

- → User-friendly menu
- → Displays operating status



High quality, compact plastic housing with 7 liter oil tank

- → Requires very little mounting space
- → Extended service intervals lower maintenance costs



Time , sensor or impulse mode PLC connection

- → Flexible programming of each outlet
- → Operating status can be analyzed via machine control

Technical data

→ Refer to page 23 for part numbers

Tank capacity

7 liter

Number out outlets

1-6, each outlet can be programmed individually

Discharge period

Time, sensor or impulse controlled

Discharge amount

0 - 9.999 ml / 1.000 h for each outlet

Operating temperature

-20 °C to +60 °C

Pressure build-up

Max. 10 bar

Input supply voltage

85-240 V AC | 50-60 Hz 24 V DC | 25 W





perma PRO LINE / perma PRO C LINE

Precise Lubrication Systems for linear guides





The flexible multi-point lubrication system for 1 to 6 lubrication points

perma PRO LINE is a special multi-point lubrication system for linear guides. The lubricant discharge can be exactly adapted to manufacturer specifications. The PRO LC is available in two sizes (250 cm 3 / 500 cm 3) and supplies lubrication points with lubricant for up to 2 years. The high pressure build-up enables remote mounting with tube extensions of up to 5 m (per outlet). Remote mounting not only increases workplace safety, but also makes it possible to lubricate linear guides while they are in operation.



Applications









Main applications for the multi-point lubrication systems perma PRO LINE and perma PRO C LINE are linear quides. Application fields range from the automotive industry to steel and paper industry. Other applications are roller and sliding bearings, open gears and spindles.







Product characteristics

Benefits



Flexible setting options: Lubricant amount per outlet / pause time per outlet

- → Lubricant amount for each outlet can be configured individually different amounts per outlet possible with one system
- → Individual setting of pause time in between discharges for each outlet



Settings via push button Display shows: Remaining discharge time Active outlets LED red / green indicates function

- → Simple operation
- → Quick inspection saves time and simplifies planning of PRO LC exchange
- → Operating status displayed



Additional discharge

- → Additional lubricant discharges can be triggered for all outlets during pause times
- → Peak loads can be compensated
- → Lubrication point can be purged (e.g. to add fresh lubricant after long system downtimes)

Technical data

 \rightarrow Refer to pages 24 / 25 for part numbers

Drive - reusable

PRO LINE: Battery operated PRO C LINE: External power supply 15-30 V | 120 mA

Discharge periods - settings

Pause time in days (24 h) Discharges for each outlet

Lubricant volume

250 cm3 or 500 cm3

Operating temperature

-20 °C to +60 °C

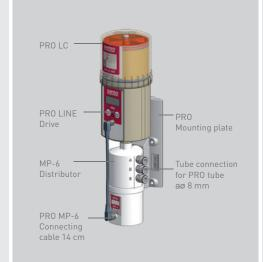
Pressure build-up

Max. 25 bar

< 5 meter tube extension / outlet

Lubricants

Grease up to NLGI 2



3 steps to your perma PRO System:

- ① PRO LINE or PRO C LINE Basic system
- **② PRO KIT Accessories**
- ③ PRO LC size and grease PRO Cover for LC

The grease for pre-filling tube extensions must be the same grease as in the PRO LC. Refer to page 21 for 400 g prefill cartridges.

Lubricants

perma-tec offers a wide range of high quality, high performance lubricants to meet the lubrication requirements of different industries, applications, and operating environments. Our lubricants are developed especially for the use in perma automatic lubrication systems. They are tested under laboratory conditions and in real applications to ensure optimal performance.



Food and pharma industry



Bio-degradable for all applications

Oil

perma Code Name Identification according to DIN 51 517-3 →Lubricant properties	Lubricant	Base oil	Operating temperature (°C)	Viscosity at +40 °C [mm²/s]		00		and
S014 High performance oil → Effective lubrication even at high temperatures → Good adhesion and penetration properties → Little residue	Oil	PAO + Ester	-20 to +250	320	-	-	-	✓
 S032 Multipurpose oil CLP 100 → FZG scuffing load stage >12 / high micro pitting resistance → Aging and oxidation resistance → Good wear protection for gear teeth and rolling bearings 	Oil	Mineral oil	-5 to +100	100	1	1	1	1
S064 Bio oil, low viscosity CLP E 100 → Rapidly biodegradable → Good wear protection → Good viscosity / temperature behavior	Oil	Ester	-30 to +110	100	1	1	1	1
S069 Bio oil, high viscosity CLP E 460 → Rapidly biodegradable → Very adhesive → Good viscosity / temperature behavior	Oil	Ester	-20 to +110	460	✓	4	✓	1
S070 Food grade oil NSF H1 CLP H 220 → Excellent aging and oxidation stability → Neutral towards sealing materials → Good wear protection	Oil	PAO + Ester	-30 to +120	220	1	1	1	1

Additives

Additives are organic or inorganic compounds mixed into the base oil to enhance the existing oil properties or to impart new properties. Examples: AW (anti-wear) and EP (extreme pressure) additives. Additives are selected based on the requirements of the application.

Operating temperature

The safe function of components can be guaranteed within this temperature range. Using the lubricant outside this range can lead to damage.

Speed index

The speed factor indicates the permissible bearing speed range for lubricants. The perma lubricant overview indicates the max. speed for grease lubrication of deep groove ball bearings. The n \boldsymbol{x} dm factor is a criterion for the selection of the grease taking into consideration bearing size and operating speed.

Calculation: $n \times dm = speed factor dm = (D + d) \div 2$

- n = Operating speed (¹/min) D = Outside bearing diameter
- d = Inside (bore) bearing diameter
- dm = Bearing size

ı 18

→ Special lubricants are available upon request
 → The perma SELECT software helps you choose the right lubricant

(1) Please check compatibility of lubricant and sealing material.

Grease

				ē			Appli	cations	5			
perma Code Name Identification according to DIN 51 502 → Lubricant properties	NLGI-grade	Thickener	Base oil	Operating temperature range (°C)	Viscosity at +40 °C [mm²/s]	Speed index	Roller bearings	Stiding bearings/ guides	Linear guides	Open gears/ gear racks	Spindles	Shaft seals (1)
SF01 Multipurpose grease KP2K-30 → Resistant to salt water → Free of heavy metal and silicone → Wear-reducing EP additives	2	Li / Ca	Mineral oil	-30 to +130	220	350,000	1	1	1	-	1	✓
SF02 Extreme pressure grease KPF2K-30 → Good load carrying capacity → Resistant to ageing and oxidation → Good emergency lubrication properties	2	Li + MoS2	Mineral oil	-30 to +120	105	350,000	-	1	-	1	-	-
SF03 High temp. grease KE1T-20 → High thermal stability → Good oil retention → High water resistance	2	PHS + solids	Ester + PFPE	-20 to +220	420	300,000	1	1	-	-	-	-
SF04 High performance grease K1S-20 → High performance for vibration and shock loads → Resistant to aggressive media → Multipurpose grease for extreme requirements	0/1	PHS	Mineral oil + PAO	-20 to +160	500	200,000	1	1	1	✓	1	-
SF05 High temp. / Extreme pressure grease KPF1S-20 → High performance for vibrations and shock loads → Good emergency lubrication properties → Excellent aging and oxidation resistence	0/1	PHS + MoS2	Mineral oil + PAO	-20 to +160	500	200,000	1	1	-	1	-	-
SF06 Liquid grease K0K-20 → Good water resistance → High wear protection → Good flow characteristics	0	Al- Com.	Mineral oil	-20 to +130	220	300,000	1	1	1	-	1	-
SF08 High speed grease KHC2N-50 → Resistant to aging and oxidation → Good wear protection → High speed factor	2	Ca- Com.	PAO	-40 to +140	100	600,000	1	1	-	-	-	-
SF09 Multipurpose bio grease KPE2K-40 → Rapidly biodegradable → Good low-temperature properties → High aging resistance	2	PHS	Ester	-40 to +140	100	300,000	1	1	-	1	-	-
SF10 Food grade grease NSF H1 K1K-40 → Synthetic → Especially for the food / pharma industry → Good flow characteristics	1	Al- Com.	PAO	-45 to +120	150	300,000	1	1	1	1	-	-

Base oil

Base oil is the main component of a grease and influences its behavior. Base oils may be mineral oil, hydrocracked oil, polyalphaolefin (PAO) oil, or synthetic ester oil.

Base oil viscosity

Base oil viscosity indicates the flow capability of the base oil. Low viscosity base oils are used for very high speeds. High viscosity base oils are used for high load applications. The viscosity of a typical roller bearing grease at +40 °C is between 15 and 500 mm²/s.

NLGI grade

Greases are divided into various consistency grades (NLGI grade).
High consistency = stiff grease = high NLGI grade
Low consistency = soft grease = low NLGI grade
NLGI starts at 000 (liquid) to 6 (very stiff).
Greases up to NLGI grade 2 are suitable for use in perma lubrication systems.

Thickeners

The thickener acts like a sponge. It holds the individual components of the grease together and ensures that the oil stays at the contact point.





Prepare lube-point



Clean lube-point and remove grease fitting



Add sealant and screw reducer into lubrication point



Prefill lube-point and any grease lines / connections [use the same grease that is contained in the lubrication system]



Pressure check: Lube-point / all connecting parts Accessory set for pressure test Part no. 101480

Cartridges / Pails / Bottles / Canisters for pre-filling

Grease	perma Code	Cartridge 400 g for grease gun	Pail 1 kg	Pail 5 kg
perma Multipurpose grease	SF01	101585	107494	107508
perma Extreme pressure grease	SF02	101588	107495	107509
perma High temp. grease	SF03	101589	107496	107510
perma High performance grease	SF04	101590	107497	107511
perma High temp. / Extreme pressure grease	SF05	101591	107498	107512
perma Liquid grease	SF06	101592	107499	107513
perma High speed grease	SF08	101593	107500	107514
perma Multipurpose bio grease	SF09	101594	107501	107515
perma Food grade grease NSF H1	SF10	101595	107502	107516
Oil	perma Code		Bottle 1 ltr	Canister 5 ltr
perma High performance oil	S014		107463	107520
perma Multipurpose oil	S032		107465	107521
perma Bio oil, low viscosity	S064		107469	107523
perma Bio oil, high viscosity	S069		107472	107525
perma Food grade oil NSF H1	S070		107473	107526
Grease gun	Pic. 1	101455		
Tube with rotary joint and slide coupling for grease gun	Pic. 2	101461	1	-
Tube prefill adapter for tube with oØ 6 mm	Pic. 3	101532	2	
Tube prefill adapter for tube with oØ 8 mm	Pic. 4	101526	3 4 4	
Accessory set for pressure test	-	101480	3 4	





perma STAR

STAR LC (=Lubricant Canister)

Be sure to exchange the battery pack for STAR VARIO Drive when you replace the empty LC







				_
Grease	perma Code	STAR LC S60 60 cm ³	STAR LC M120 120 cm ³	STAR LC L250 250 cm ³
perma Multipurpose grease	SF01	104044	100724	104473
perma Extreme pressure grease	SF02	104048	100733	104480
perma High temp. grease	SF03	104051	100739	104485
perma High performance grease	SF04	104054	100744	104488
perma High temp. / Extreme pressure grease	SF05	104057	100750	104492
perma Liquid grease	SF06	104061	100755	104497
perma High speed grease	SF08	104063	100762	104500
perma Multipurpose bio grease	SF09	104065	100766	104502
perma Food grade grease NSF H1	SF10	104069	100770	104506
Oil	⚠ Order oil ı		eparately	
perma High performance oil	S014	104180	101096	104685
perma Multipurpose oil	S032	104188	101117	104696
perma Bio oil, low viscosity	S064	104198	101137	104711
perma Bio oil, high viscosity	S069	104202	101145	104716
perma Food grade oil NSF H1	S070	104204	101148	104719









STAR Components / Accessories	Pic.	perma STAR VARIO	Pic.	perma STAR CONTROL TIME	Pic.	perma STAR CONTROL IMPULSE
Drive	1	107529	2	101366	3	101367
Battery pack	4	101351				
Cable (5 m)			5		101451	
Cable (10 m)			6		101452	
STAR Support flange G1/4o x G1/4i (brass / plastic)	7	101416	7		101416	
STAR Profile seal ring (NBR)	8	101418	8		101418	
STAR Protection cap L250 (plastic)	9	101419	10		101474	
STAR Protection cap M120 / S60 (plastic) can be cut to fit size S60	11	101420	12		101475	



















Central control for up to 600 lubrication points

perma NET is a centrally controlled lubrication network consisting of up to 100 multi-point lubrication systems, which can be cable connected up to a distance of 1000 meters. Each system can be individually programmed and settings can be changed at any time. Configuration, control and monitoring via internet browser. perma NET has an automatic alarm and can be remote monitored from any office. perma-tec also offers remote support.

perma NET	Pic.	Part no.
NET GATEWAY	1	106969
NET Power (power supply)	2	106971
NET I/O	3	106970
NET DRIVE	4	106963
NET Termination resistor	5	106972
NET Connector plug	6	106967
NET Cable (per meter)	7	106968
1 2 3	OCT TO STATE OF THE PARTY OF TH	4 5 6 7

Exact oil discharge for every application

perma ECOSY	Pic.	Part no.	
ECOSY incl. connector plug The perma ECOSY tank can be refilled manually and holds up to 7 liters. For oil containing bottles please go to → page 21	1	101700	Our standard connection parts can be used (e.g. oil retaining valve)
ECOSY Control sensor	2	101536	

Outdoor applications: Protection against dust and water jets

Protection boxes PRO / ECOSY	Pic.	Part no.			
Protection box single (steel) Incl. mounting plate and mounting set With pre-bored holes for grease lines and cable screw connections	1	101527 - for 1x PRO -			
Protection box double (steel) Incl. mounting plate and mounting set No bore holes for grease lines No cable screw connections	2	101500 - for 2x PRO or 1x ECOSY -	Outer dimensions: H x W x D 470 x 240 x 210 mm	2 Outer dimensions: H x W x D 500 x 400 x 210 mm	3 Outer dimensions: H x W x D 640 x 310 x 215 mm
Protection box single (plastic) Incl. mounting set & boring template No bore holes for grease lines, No cable screw connections	3	101548 - for 1x PRO -	perma PRO / ECOS to the mounting pl protection box. The on the wall with 4	ate inside the e box is installed	This protection box can be installed with the PRO Mounting device for wall mounting (part no. 27.008.007)

1 perma PRO Basic systems

1 x PRO Mounting device (for wall mounting) pre-assembled

1 x PRO MP-6 Connecting cable (14 cm)

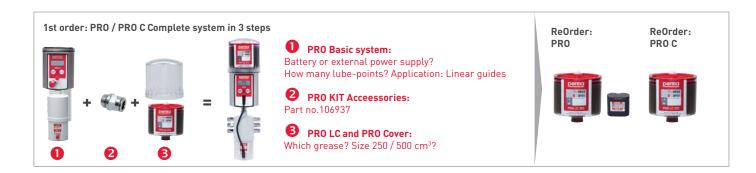
1 x PRO MP-6 Distributor incl. PRO MP-6 Accessory box (consisting of 16 pcs.)



Battery operated Part no. PRO MP-2 Basic system for 2 lube-points 106908 with PRO Battery B 1 x PRO MP-2 Drive with mounted distributor incl. PRO Mounting device (for wall mounting) pre-assembled 1 x PRO MP-2 Accessory box (Tube Connector G1/8o: 2x straight / 2x 90°) PRO MP-6 Basic system for 6 lube-points 106919 with PRO Battery B PRO LINE Basic system for Linear guides 106934 with PRO Battery B Each Basic system contains: 1 x PRO or PRO LINE Drive

External power supply 24 V / PLC connection		Part no.	15- 30 V
PRO C MP-2 Basic system		10/010	DC
with PRO C M12 Cable 5 m with PRO C M12 Cable 10 m	for 2 lube-points	106910 106911	
1 x PRO MP-2 Drive with mounted distributor			
incl. PRO Mounting device (for wall mounting) pre-assembled 1 x PRO MP-2 Accessory box (Tube Connector G1/8o: 2x straight / 2x	(90°l		
PRO CMP-6 Basic system		106922	
with PRO C M12 Cable 5 m with PRO C M12 Cable 10 m	for 6 lube-points	106938	
DDO CLINE Davis systems			DOTTO DOTTO
PRO C LINE Basic system with PRO C M12 Cable 5 m	for Linear guides	106935	
with PRO C M12 Cable 10 m		106936	
Each Basic system contains:			
1 x PRO or PRO LINE Drive			E 0
1 x PRO Mounting device (for wall mounting) pre-assembled 1 x PRO MP-6 Distributor incl. PRO MP-6 Accessory box (consisting	of 16 pcs.)		· · · · · · · · · · · · · · · · · · ·
1 x PRO MP-6 Connecting cable (14 cm)	o o poo.,		

perma PRO KIT Accessories → for all PRO Basic systems **PRO KIT Accessories** → Go to page 26-31 for part details 106937 Contents: Part no. 30 m Tube black for PRO 101569 - each outlet <5 m tube extension possible 1 x Tube prefill adapter for tube oØ 8 mm 101526 6 x Tube connector G1/4o for tube oØ 8 mm straight 101496 6 x Reducer G1/8o x G1/4i (brass) 104833 6 x Reducer M6o x G1/4i (brass) 104837 6 x Reducer M8x1o x G1/4i (brass) 104838 6 x Reducer M10x1o x G1/4i (brass) 104840 2 x Extension G1/80 x G1/8i 16 mm 101576 2 x Extension G1/8a x G1/8i 36 mm 101577



3 perma PRO LC (=Lubricant Canister) / PRO Cover for LC PRO LC 250 PRO LC 500 perma Code 250 cm³ **500** cm³ Codes of lubricants perma Multipurpose grease SF01 106639 106753 contained in your lubrication systems SF02 106641 106754 perma Extreme pressure grease are marked here SF03 106642 106755 perma High temp. grease (for ReOrder): SF04 106644 106757 perma High performance grease SF05 perma High temp. / Extreme pressure grease 106645 106758 106759 SF06 106646 perma Liquid grease perma High speed grease SF08 106647 106760 SF09 106648 106761 perma Multipurpose bio grease perma Food grade grease NSF H1 SF10 106649 106762

106960

For prefilling of tube extensions always use the same grease that is filled in the PRO LC. Refer to page 21 for 400 g prefill cartridges.

⚠ Be sure to exchange the battery pack for PRO Drive when you replace the empty LC.

PRO Cover for LC

DD0 0	D:	Produce
PRO Components	Pic.	Part no.
PRO Drive incl. 1 x Reducer coupling G3/8i to G1/8i, nickel-plated (part no. 27.005.081) Mounting material for PRO Mounting device	1	106896
PRO Battery B	2	106953
PRO Battery B plus (for low temperature)	3	106956
PRO C Drive	4	106903
PRO C M12 Cable (5 m)	5	106942
PRO C M12 Cable (10 m)	6	106943
PRO MP-6 Distributor Mounting material for PRO Mounting device incl. PRO MP-6 Accessory box: 6 x Tube connector G1/8o for tube oØ 8 mm straight 6 x Tube connector G1/8o for tube oØ 8 mm 90° 4 x PRO MP-6 Plug G1/8	7	106939 PRO
PRO MP-6 Connecting cable (14 cm)	8	106940
PRO MP-6 Connecting cable (2 m)	9	106941
PRO Accessories	Pic.	Part no.
PRO Mounting device (for wall mounting)	10	101568
1 2 3 4 5	6	7 8 9 10



Correct installation with the right accessories will ensure long-term lubricator reliability and lays the foundation for a robust maintenance solution. perma accessories have been carefully selected to ensure that installations will stand the test of time in harsh operating environments.

Extensions	Pic.	Brass	Pic.	Stainless steel 1.4571
Extension 30 mm R1/4o x G1/4i	1	104887		-
Extension 45 mm R1/4o x G1/4i	2	104888	3	104887
Extension 75 mm R1/4o x G1/4i	4	104887	5	104888
Extension 115 mm R1/4o x G1/4i	6	104888		-
Extension 16 mm G1/8o x G1/8i (brass nickel-plated)	7	104887		-
Extension 36 mm G1/8o x G1/8i (brass nickel-plated)	8	104888		-
Extension 14 mm M6x0.75o x M6i	9	104887		-
Extension 30 mm M6x0.75o x M6i	10	104888		-
Extension 14 mm M6o x M6i	11	104887		-
Extension 30 mm M6o x M6i	12	104888		-
1 2	3			4
9 10	1	11		12







Brackets	Pic.	Part no.
Clamp (steel, zinc-plated) for grounding the perma CLASSIC in an Ex-zone	1	101384
Clip for CLASSIC, FUTURA, STAR (plastic)	2	101386
Clip for FLEX, NOVA (plastic)	3	101464







Mounting plate / Mounting angles / Mounting brackets	Pic.	Brass	Pic.	Stainless steel 1.4301
Mounting plate 110 x 70 x 2.5 mm - holespacing 45 mm			1	101432
Mounting angle 50 x 50 x 70 x 2.5 mm - holespacing 45 mm			2	101429
Mounting angle 50 x 70 x 70 x 2.5 mm - holespacing 45 mm			3	101430
Mounting angle 50 x 100 x 70 x 2.5 mm - holespacing 45 mm / 22.5 mm			4	101431
Mounting angle 50 x 180 x 70 x 5 mm - holespacing 45 mm			5	101433
Bracket			6	Stainless steel 1.4016 104864
nsert for Bracket G1/4o x G1/4i	6a	104820	6b	Stainless steel 1.4571 104865
1 point bracket G1/4i - for 1 lubrication system			7	104883
2 point bracket G1/4i - for 2 lubrication systems			8	104884
Beam clamp 30 mm - for bracket no. 7 or 8			9	104885
1 point cage hanger – for bracket no. 7 or 8			10	104886









Accessories

Tubes up to 10 bar for ECOSY / 25 bar for PRO	Pic.	Tubes with oØ 6 mm - Oil -	Pic.	Tubes with oØ 8 mm - Grease -
Tube black (PA) up to +80 °C oØ 8 mm x iØ 5 mm - for PRO - up to +100 °C oØ 6 mm x iØ 4 mm - for ECOSY -	1	- for ECOSY - 101499	2	- for PRO - 101569
Tube translucent (PA) up to +80 °C oØ 6 mm x iØ 4 mm - for ECOSY -	3	- for ECOSY - 101494		-



Tube connectors (plug-in) up to 25 bar	Pic.	Tubes with o∅ 6 mm - Oil -
Tube connector G1/8o straight	1	101446
Tube connector G1/8o 90° - rotary type	3	101449
Tube connector G1/4o straight	5	101447
Tube connector G1/4i straight	7	101511
Tube connector G1/4o 90° - rotary type	9	101551
Tube connector G3/8o straight		-
Tube connector M5o straight	12	101448
Tube connector M6o straight	13	101509
Tube connector M6o 90° - swivel type	14	101515
Tube connector M6x0.75o 90° - swivel type	15	101516
Tube connector M8x1o straight	16	101517
Tube connector M10x1o straight	17	101510
Tube connector M8x1o 90° - rotary type	18	101507
Tube connector M10x1o 90° - rotary type	19	101508

Pic.	Tubes with oØ 8 mm - Grease -
2	101570
4	101571
6	101496
8	101502
10	101497
11	101498

Use Tube connectors together with extension for tube oØ 6 mm to oØ 8 mm



Part no. 101512



Accessories for tube (plug-in)	Pic.	For tubes with oØ 6 mm - Oil -
Y-Connector for tube	20	101514
Extension for tube oØ 6 mm to oØ 8 mm	22	101512
Tube prefill adapter	23	101532

Pic.	For tubes with oØ 8 mm - Grease -
21	101513
	-
24	101526











									-
Choose the right tube for your lubrication system	iØ / oØ in mm	max. °C	max. pressure	Part no.	CLASSIC / FUTURA	FLEX / NOVA	STAR	PRO	ECOSY
Standard tube translucent (PA)	6/8	+80	6 bar	101393	✓	✓	✓	-	-
Standard tube translucent (PTFE)	6/8	+250	6 bar	101394	✓	✓	✓	-	-
Low pressure tube black with NBR lining and fabric insert	9.5 / 16	+100	25 bar	101555	✓	✓	✓	-	-
VA-Flex tubes (stainless steel 1.4571)	8 / 12	+260	25 bar	101549	✓	✓	✓	✓	-
Tube black (PA)	5/8	+80	25 bar	101569	-	-	-	✓	-
Tube black (PA)	4/6	+100	10 bar	101499	-	-	-	-	✓
Tube translucent (PA)	4/6	+80	10 bar	101494	-	-	-	-	✓

Max. tube length depends on lubricant, lubrication system and ambient temperature.

Standard tubes up to 6 bar	Pic.	Tube with	oØ 8 r	nm x iØ 6 mm -	- Grea	se / Oil -
Tube up to +80 °C oØ 8 mm x iØ 6 mm (PA), per meter	1	101393				
Tube up to +250 °C oØ 8 mm x iØ 6 mm (PTFE), per meter	2			101394		
	Pic.	Alu / plastic max. +80 °C	Pic.	Brass max. +100 °C	Pic.	Stainless steel 1.4571 max. +250 °C
Tube connector for perma G1/4i	3	101390	4	104821	5	104866
Tube connector G1/4o	6	101391	7	104822	8	104867
Tube connector G1/80	9	101392		-		-
1 2 3	4	5		0		
6 7 8	9					

Low pressure tube up to 25 bar	Pic.	Tube with oØ 16 mm - Grease / Oil -
Low pressure tube up to +100 °C (with NBR lining and fabric insert)	1	101555
Tube connector G1/4o for tube iØ 9.5 mm (steel, zinc-plated), push-lock	2	101554

VA-Flex tubes / Cutting ring couplings up to +260 °C	Pic.	For tubes with 00 12 mm - Grease / Oil -
Tube up to +260 °C, length 1000 mm (PTFE / stainless steel 1.4301)	1	101549
Tube up to +260 °C, length 1500 mm (PTFE / stainless steel 1.4301)	2	101550
Cutting ring coupling R1/4o for oØ 8 mm straight (stainless steel 1.4571)	3	104868
Cutting ring coupling R1/8o for oØ 8 mm 90° adjustable (stainless steel 1.4571)	4	104869
Cutting ring coupling R1/8o for oØ 8 mm straight (stainless steel 1.4571)	5	104870
Cutting ring coupling straight - connector for oØ 8 mm (stainless steel 1.4571)	6	104871
1 2 3 4 5	6	

Accessories

Reducer G1/80 x G1/4i Reducer G1/40 x G1/8i Reducer R3/40 x G1/4i Reducer R3/80 x G1/4i Reducer M60 x G1/4i Reducer M8x10 x G1/4i Reducer M80 x G1/4i Reducer M10x10 x G1/4i Reducer M10x10 x G1/4i Reducer M10x x G1/4i Reducer M12x x G1/4i Reducer M12x x G1/4i	1 2 4 5 6 7 9 11 13 15 16 17 18	104832 104833 104834 104835 104836 104837 104838 104839 104840 104841 104842 104843	8 10 12 14	- 104875 104876 104877 104878 104879
Reducer G1/4o x G1/8i Reducer R3/4o x G1/4i Reducer R3/8o x G1/4i Reducer M6o x G1/4i Reducer M8x1o x G1/4i Reducer M8o x G1/4i Reducer M10x1o x G1/4i Reducer M10x1o x G1/4i Reducer M10x1o x G1/4i Reducer M12x1o x G1/4i Reducer M12x1o x G1/4i Reducer M12x1o x G1/4i	4 5 6 7 9 11 13 15 16 17	104834 104835 104836 104837 104838 104839 104840 104841 104842 104843	8 10 12	- - - 104876 104877 104878
Reducer R3/40 x G1/4i Reducer R3/80 x G1/4i Reducer M60 x G1/4i Reducer M8x10 x G1/4i Reducer M80 x G1/4i Reducer M10x10 x G1/4i Reducer M10x10 x G1/4i Reducer M12x10 x G1/4i Reducer M12x10 x G1/4i Reducer M12x10 x G1/4i	5 6 7 9 11 13 15 16 17	104835 104836 104837 104838 104839 104840 104841 104842 104843	10 12	- 104876 104877 104878
Reducer R3/80 x G1/4i Reducer M60 x G1/4i Reducer M8x10 x G1/4i Reducer M80 x G1/4i Reducer M10x10 x G1/4i Reducer M10x0 x G1/4i Reducer M12x x G1/4i Reducer M12x x G1/4i Reducer M12x x G1/4i Reducer M12x10 x G1/4i	6 7 9 11 13 15 16 17	104836 104837 104838 104839 104840 104841 104842	10 12	104877 104878
Reducer M6o x G1/4i Reducer M8x1o x G1/4i Reducer M8o x G1/4i Reducer M10x1o x G1/4i Reducer M10o x G1/4i Reducer M12o x G1/4i Reducer M12o x G1/4i Reducer M12x1o x G1/4i Reducer M12x1o x G1/4i	7 9 11 13 15 16	104837 104838 104839 104840 104841 104842 104843	10 12	104877 104878
Reducer M8x1o x G1/4i Reducer M8o x G1/4i Reducer M10x1o x G1/4i Reducer M10o x G1/4i Reducer M12o x G1/4i Reducer M12x1o x G1/4i Reducer M12x1o x G1/4i Reducer M12x1o x G1/4i	9 11 13 15 16 17	104838 104839 104840 104841 104842 104843	10 12	104877 104878
Reducer M80 x G1/4i Reducer M10x1o x G1/4i Reducer M10o x G1/4i Reducer M12o x G1/4i Reducer M12x1o x G1/4i Reducer M12x1o x G1/4i Reducer M12x1.5o x G1/4i	11 13 15 16 17	104839 104840 104841 104842 104843	12	104878
Reducer M10x1o x G1/4i Reducer M10o x G1/4i Reducer M12o x G1/4i Reducer M12x1o x G1/4i Reducer M12x1o x G1/4i	13 15 16 17	104840 104841 104842 104843		
Reducer M10o x G1/4i Reducer M12o x G1/4i Reducer M12x1o x G1/4i Reducer M12x1.5o x G1/4i	15 16 17	104841 104842 104843	14	104879 - -
Reducer M12o x G1/4i Reducer M12x1o x G1/4i Reducer M12x1.5o x G1/4i	16	104842		-
Reducer M12x1o x G1/4i Reducer M12x1.5o x G1/4i	17	104843		-
Reducer M12x1.5o x G1/4i				
	18			-
Dadwaan M1/v1 Fa v C1//i		104844		-
Reducer MT4X1.30 X GT/41	19	104845		-
Reducer M14o x G1/4i	20	104846		-
Reducer M16o x G1/4i	21	104847		-
Reducer M16x1.5o x G1/4i	22	104848		-
Reducer Whitworth 1/4" o x G1/4i	23	104849		-
Reducer coupling G3/8i to G1/8i for tube oØ 8 mm, nickel plated	24	101545		-
	5	6	7	8 9

Oil retaining valves	Pic.	Brass	Pic.	Stainless steel 1.4571
Oil retaining valve G1/4o x G1/4i up to +60 °C (with plastic valve)	1	104862	2	104889
Oil retaining valve G1/4o x G1/4i up to +150 °C (with metal valve)	3	104863		-







Angles	Pic.	Brass	Pic.	Stainless steel 1.4401
Angle 45° G1/4o x G1/4i	1	104823	2	104873
Angle 45° M6o x G1/4i	3	104824		-
Angle 45° M8x1o x G1/4i	4	104825		-
Angle 45° M10x1o x G1/4i	5	104826		-
Angle 90° G1/4o x G1/4i	6	104827	7	104874
Angle 90° M6o x G1/4i	8	104828		-
Angle 90° M8x1o x G1/4i	9	104829		-
Angle 90° M10x1o x G1/4i	10	104830		-
	4		5	
6 7 8 8 P	9		10	







Others		Pic.	Brass	Pic.	Stainless steel 1.4401	
Swivelling screw fitting (G1/4o x G1/4i - rotary type		11	104831		-
T-Adapter 3 x G1/4i			12	104850	13	104880
Bulkhead nipple G3/8o x	G1/4i		14	104851		-
Hexagon nipple R1/4o			15	104852	16	104881
Sleeve G1/4i			17	104853	18	Stainless steel 1.4571 104882
11	12	13	A D	14	15	
anni famay			6			

Accessories

Oil brushes	Pic.	Brush with horsehair up to +80 °C	Pic.	High temperature brush with PPS bristles up to +180 °C	Pic.	High temperature brush with stainless steel bristles up to +350 °C				
Oil brush Ø20 mm G1/4i	1	101396		-		-				
Oil brush 40 x 30 mm G1/4i thread on top	2	101397	3	101402	4	101405				
Oil brush 60 x 30 mm G1/4i thread on top	5	101398	6	101403	7	101406				
Oil brush 100 x 30 mm G1/4i thread on top	8	101399	9	101404	10	101407				
Oil brush 40 x 30 mm G1/4i lateral thread	11	101411		-						
Oil brush 60 x 30 mm G1/4i lateral thread	12	101412		-						
8 9 10		11		12						





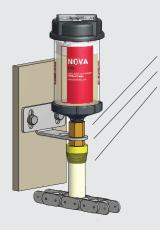


Special brushes / Mounting brackets	Pic.	with tapped bore M6	Pic.	with through hole
Special brush for large chains up to +80 °C	1	101524	2	101525
Special brush for large chains up to +180 °C	3	101538	4	101539
Special brush for large chains up to +350 °C	5	101540	6	101541
1 2 3	4	5		6
Special mounting bracket left for special brush	7	101533		-
Special mounting bracket right for special brush	8	101534		-
Spacer for special brush, width: 13 mm		-	9	101535
7 8 9				

Special connecting parts	Pic.	Part no.	Pic.	Part no.	Pic.	Part no.				
Lubrication pocket for gear lubrication For open gear lubrication (grease) Application: Spindles, slew rings, gear racks	1	101444	Custom made to your specification Please provide: Module, no. of teeth, radius (mm width of gear wheel (mm).							
Lubrication box with rotating brush For chain lubrication from below (oil) Application: Conveyor chains	2	40 x 75 x 45 mm	3	40 x 75 x 61 mm	4	40 x 75 x 77 mm				
ReOrder for rotating brush (for chain lubrication box)	5	101434		-		-				
CWL PLUS Standard probe	6	101580	5							
CWL PLUS Off-set probe	7	101581	- For mo	ore information > pa	ige 34/35					
Oil brush 60 x 30 mm G1/4i thread on top + lateral thread incl. plug	8	101520	101520 With polyamid bristles up to +100 °C Custom-made to your specifications.							
Rail oiler with foam insert - without oil retaining valve For sliding guide lubrication (oil). More information → page 36/37	9	Gap widths 5,9, 16 mm 101485								
	Obme .	4		5						

Mounting example for chain lubrication

Direct mounting



perma Lubrication system

→ For part no. go to "General catalogue"

Insert for bracket G1/4o x G1/4i (brass) Part no. 104820
Bracket Part no. 104864
Oil brush Ø20 mm G1/4i Part no. 101396

perma Lubrication system → For part no. go to "General catalogue"

Bracket

Insert for bracket G1/4o x G1/4i (brass) Part no. 104820
Bracket Part no. 104864
Tube connector for perma G1/4i Part no. 101390
Tube up to +80 °C oØ 8 mm x iØ 6 mm Part no. 101393

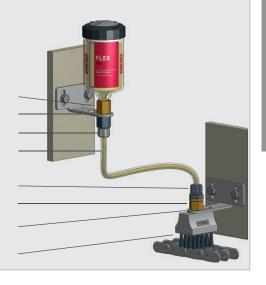
Tube connector G1/4o for tube oØ 8 mm Part no. 101391
Oil retaining valve G1/4o x G1/4i Part no. 104862

Oil brush 60 x 30 mm G1/4i thread on top Part no. 101398

Part no. 104864

Remote mounting with tube extension

Max. tube length depends on lubricant, lubrication system and ambient temperature.





perma CWL PLUS SET for crane lubrication

The perma CWL PLUS SET is a special lubrication system designed for the lubrication of crane wheels. It automatically applies a special lubricant directly to the wheel flange. The perma Crane Wheel Lubrication SET minimizes the wear on wheel flanges and rails and lowers energy consumption. Workplace safety increases, since maintenance runs are drastically reduced. The set is easy to install, as all necessary connecting parts are included.




CWL PLUS SET (Crane Wheel Lubrication)



The lubrication system perma STAR VARIO pushes lubricant into the CWL applicator assy. The applicator applies a thin coat of the special grease to the wheel flanges. When the crane wheel turns, the lubricant is transferred from the wheel flange to the side of the rail. This reduces wear on wheel flanges and rails and extends the service life of cranes.







Product characteristics

CWL PLUS Applicator for simultaneous lubricant discharge on 2 flanges

Benefits

- → Only one wheel on each side of the crane requires a lubrication system
- → Reduces maintenance costs, as flanges and rails will last up to 10 times longer
- → The direct application reduces lubricant consumption, optimizes crane operation and contributes to environmental protection



perma STAR LC L250 with special lubricant for wheel flanges

- → Reduces friction and energy costs
- → Lowers vibration and noise development
- → Quick exchange of empty LC units no tools required



perma STAR VARIO Motor Pressure build-up to 6 bar

- → Quick and easy to install since no power cables are required
- Simple programming and exact adjustment of required lubricant amount
- → Reusable drive unit saves maintenance costs

ightarrow See our general catalogue for more details about the lubrication system perma STAR VARIO

Content




CWL PLUS SET

Part no. 101564

CWL Applicator assy with insert

- + CWL Applicator (2 x spare)
- + 2 x STAR VARIO Drive incl. STAR Battery
- + 2 x STAR LC L250 with grease S250
- + 2.5 m Dual tube connection
- + 400 g Cartridge S250
- + Accessory parts
- + Mounting material





perma SET for elevators

perma-tec offers retrofit lubrication sets for all types of elevator systems. The sets are easy to install and the exchange of empty systems is done quickly without tools.

The perma SET lubricates elevator guide rails safely, cleanly and efficiently for up to 12 months. No more disturbing noises, vibrations, unscheduled downtimes caused by insufficient lubrication or oil contaminated elevators.




Challenges



System safety and availability are the highest priorities of elevator operators. Elevator guide rails must be permanently supplied with a minimum amount of lubricant to prevent the so-called "stick-slip effect" which causes a jerking movement in the passenger cab. Strong vibrations and noises make passengers feel uneasy and cause frequent complaints, costly repairs and service calls.





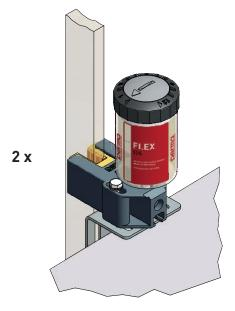


Solution - SET Rail Oiler



Rail oiler with foam insert for 5, 9 and 16 mm guide rails

- → Permanent guide rail cleaning and lubrication
- → Reduces maintenance runs and repairs
- → Low oil consumption reduces costs and prevents spills
- ightarrow Smooth rides, clean cabs and fewer downtimes

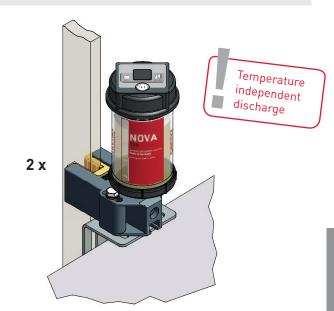


SET Rail Oilers FLEX

Part no. 107561



- 2 x Rail oiler with foam insert
- + 2 x perma FLEX 125
 - with integrated oil retaining valve filled with SO32 Multipurpose oil
- + 100 ml S032 Multipurpose oil for pre-filling
- → For product details perma FLEX go to "General catalogue"



SET Rail Oilers NOVA

Part no. 107441



- 2 x Rail oiler with foam insert
- + 2 x NOVA Control unit
- + 2 x NOVA LC 130
 - with integrated oil retaining valve filled with SO32 Multipurpose oil
- + 100 ml S032 Multipurpose oil for pre-filling
- → For product details perma NOVA go to "General catalogue"



Roller bearings



Sliding bearings / Linear guides guides



Open gears / gear racks



Spindles





Shaft seals Chains

per	ma Lu	bricati	on Syst	ems -	0\	/EI	RVIE	W											
	Product	Lubricants	Discharge periods	Time / impulse version	Max. Lube-points	Max. pressure [bar]	Operating temp. [°C]	Content [cm³]	Drive / power supply	Operation		plicat				C	an	Certifications	Page
		point Lul	brication S	Systems	, el	ectr		mica	l for grea										
	CLASSIC / FUTURA	Grease up to NLGI 2 / Oil	1, 3, 6, 12 months (1)	Time	1	4	0 to +40	120	Electro- chemical	Activator screw	✓	√		✓	✓	√	✓	(Ex)	GC*
10	FLEX	Grease up to NLGI 2 / Oil	1, 2, 3,, 12 months (1)	Time	1	5	-20 to +60	60 125	Electro- chemical	Dial / Rotary switch	✓	√		✓	√	✓	✓	Ex IECEX TIIS	GC*
	NOVA	Grease up to NLGI 2 / Oil	1, 2, 3,, 12 months (2)	Time	1	6	-20 to +60	65 130	Electro- chemical	Push button control and display	✓	√		✓	✓	✓	√	Ex TIIS IECEX ANZEX APPROVED	GC*
	Single-	point Lul	orication S	Systems	, el	ectr	ome	chan	ical for g	rease / oil									
	STAR VARIO	Grease up to NLGI 2 / Oil	1, 2, 3,12 months	Time	1	6	-10 to +60	60, 120, 250	Drive motor / Battery 4.5 V	Push button control and display	✓	✓		✓	✓	✓	✓	C (UL) US	GC*
	STAR CONTROL TIME	Grease up to NLGI 2 / Oil	Customized	Time	1	5	-10 to +50	60, 120, 250	Drive motor / 15-30 V DC	Code switch	✓	✓		✓	✓	✓	✓		12- 13
	STAR CONTROL IMPULSE	Grease up to NLGI 2 / Oil	Customized	Impulse	1	5	-10 to +50	60, 120, 250	Drive motor / 15-30 V DC	Code switch	✓	✓		✓	✓	✓	✓	EX version available	12- 13
	Multi-p	oint Lub	rication S	ystems,	ele	ctrc	mec	hanio	cal for gre	ease									
	PRO MP-2	Grease up to NLGI 2	1 day to 24 months	Time	2	25	-20 to +60	250, 500	Drive motor / Pump / Battery	Display with menu navigation	✓	✓	✓	✓	✓	✓			
	PRO C MP-2	Grease up to NLGI 2	Customized	Time or impulse	2	25	-20 to +60	250, 500	Drive motor / Pump / 15-30 V DC	Display with menu navigation	✓	✓	✓	✓	✓	√			
3	PRO MP-6 / PRO LINE	Grease up to NLGI 2	1 day to 24 months	Time (PRO) / Amount (LINE)	6	25	-20 to +60	250, 500	Drive motor / Pump / Battery	Display with menu navigation	✓	✓	√	✓	√	✓		c Us us	12- 13, 16- 17
	PRO C MP-6 / PRO C LINE	Grease up to NLGI 2	Customized	Time or impulse	6	25	-20 to +60	250, 500	Drive motor / Pump / 15-30 V DC	Display with menu navigation	✓	✓	✓	✓	√	✓			12- 13, 16- 17
7111	NET	Grease up to NLGI 2 / Oil	Customized	Time and impulse	<600	25	-20 to +60	60 – 500	Drive motor / Pump / 90-240 V AC	NET Software / PC	✓	√	✓	✓	✓	√	√		
	Multi-p	oint Lub	rication S	ystems,	ele	ctro	mec	hani	al for oil										
	ECOSY	Oil	Customized	Time, sensor, impulse	6	10	-20 to +60	7 l	Drive motor / Pump / 85-240 V AC 24 V DC	Display with menu navigation		✓					✓		14- 15

www.perma-tec.com



Visit our website and, as a registered user, conveniently download operating manuals or installation instructions, brochures or other product information on all perma lubrication systems.

Product-/ Application Flyer



perma SELECT 5.1 Selection Software



Videos / Photos Installation Instructions



perma SERVICE



Do you have any technical questions?
Do you need help in selecting the right lubrication system?

We're there for you! Your perma SERVICE Team.

Project Planning, Installation, Maintenance



perma MLP: Maintenance Lubrication Program

https://mlp.perma-tec.com



perma ACADEMY Training Schedules and Content

www.perma-tec.com



Imprint

Publisher

perma-tec GmbH & Co. KG Hammelburger Str. 21 97717 EUERDORF GERMANY

Contact

Tel: +49 9704 609 - 0 Fax: +49 9704 609 - 50 info@perma-tec.com www.perma-tec.com Any reprint or copy, even in extracts, is only permitted with the express written consent of the publisher. Subject to technical modifications.

The "General Terms and Conditions" shall apply.

Product photos

NovArte fotodesign – Flavio Burul

Photo licenses - www.fotolia.com

p. 7 Alterfalter p. 18 Harald Soehngen p. 23, 38 Strunz-Michels

p. 34 Tatasteel Strip Products IJmuiden

All other illustrations created by perma-tec.
Original sizes may vary from the illustrations.

perma-tec GmbH & Co. KG Hammelburger Str. 21 97717 EUERDORF GERMANY

info@perma-tec.com www.perma-tec.com

